# In the Supreme Sourt of Texas

#### LESSONS FROM THE LONGEST-SERVING SET OF NINE JUSTICES IN TEXAS HISTORY



Civil Appellate Section March 4, 2010 Justice Don R. Willett Supreme Court of Texas

Don Cruse Law Office of Don Cruse


### What's new?

Stability.

# Historical Rarity

- 1990s: ten changes in ten years
- 2001-2004: change every 159 days
- Fall 2005- Fall 2009: no changes

# Historical Rarity



1990 1992 1994 1996 1998 2000 2002 2004 2006 2008 2010




# Starting Points

- Richer set of data for voting patterns and trends
- See how one Court adapts, without changing membership

# Voting Patterns

### **Deciding Opinions**



#### Non-Unanimous Cases Agreement on the Deciding Opinion

	Hecht	<b>O'Neill</b>	Wainwright	Brister	Medina	Green	Johnson	Willett
Jefferson	59%	69%	66%	59%	74%	78%	69%	52%
Hecht		46%	71%	72%	57%	69%	62%	75%
O'Neill			54%	52%	68%	59%	56%	44%
Wainwright				65%	61%	72%	73%	71%
Brister					60%	59%	52%	64%
Medina						65%	61%	53%
Green							76%	64%
Johnson								67%

#### Opinion Stats Given One Joins, Odds of the Other Joining

	Solo	WBJ	NLH	HON	JDW	SAB	DMM	PWG	PJ	DRW
Jefferson	2%		54%	66%	60%	56%	68%	71%	65%	47%
Hecht	6%	53%		40%	64%	67%	54%	62%	58%	68%
O'Neill	9%	70%	43%		51%	51%	65%	54%	52%	40%
Wainwright	6%	59%	64%	47%		58%	55%	63%	69%	63%
Brister	7%	56%	68%	48%	59%		59%	54%	48%	59%
Medina	1%	69%	56%	63%	58%	60%		57%	56%	50%
Green	1%	79%	70%	57%	71%	60%	62%		77%	61%
Johnson	6%	63%	57%	48%	69%	47%	54%	68%		57%
Willett	10%	48%	71%	38%	66%	60%	50%	57%	60%	

#### Opinion Stats By Author: Odds of Each Other Justice Joining

	Solo	WBJ	NLH	HON	JDW	SAB	DMM	PWG	PJ	DRW
Jefferson	10%		23%	71%	39%	26%	42%	52%	48%	29%
Hecht	20%	25%		9%	41%	50%	43%	32%	30%	45%
O'Neill	33%	50%	18%		20%	25%	53%	30%	28%	18%
Wainwright	30%	30%	37%	30%		30%	33%	33%	53%	40%
Brister	21%	38%	42%	38%	28%		55%	32%	21%	43%
Medina	5%	71%	48%	76%	67%	52%		62%	62%	48%
Green	4%	78%	70%	52%	74%	65%	43%		78%	52%
Johnson	21%	38%	38%	17%	55%	26%	38%	40%		33%
Willett	44%	21%	41%	21%	35%	18%	15%	29%	32%	

# Special Focus: Five-Vote Majorities



Source: New York Times

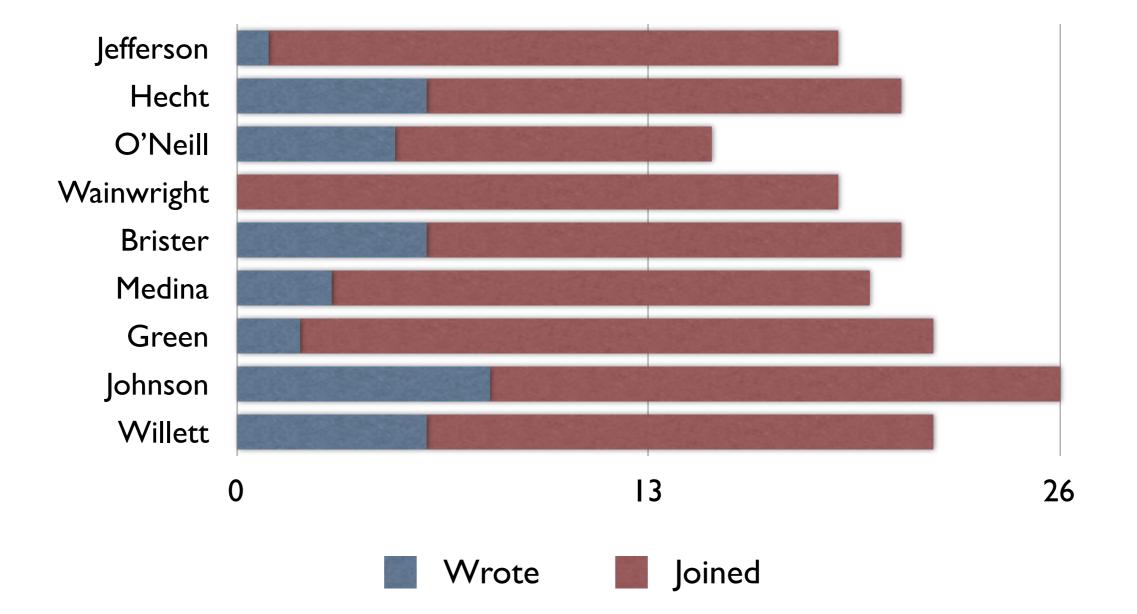
## Fall 2005 - Fall 2009

SCOTUS had 92 five-vote majorities.

SCOTX had 39 five-vote majorities (and 5 more where visiting judges cast deciding votes).

In this analysis, we tried to exclude "companion cases." With that adjustment, SCOTUS had 79 that were unique. SCOTX had 37 that were unique.

### Who Is in These Five-Vote Majorities?



# Patterns of 5-4 Decisions


### U.S. Supreme Court



35

Over the same time period, almost 70% of 5-4 decisions are one of two patterns

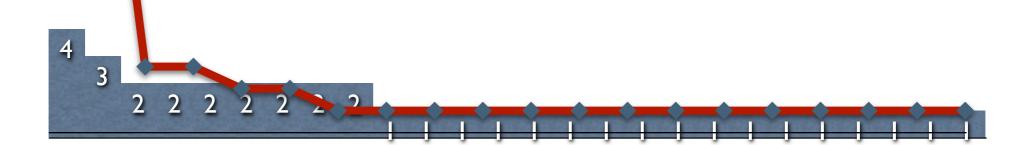




### Texas Supreme Court

Much more variety in voting patterns in these 5-4 decisions

... compared to the U.S. Supreme Court





#### How did the Texas Supreme Court divide up in these 37 5-4 decisions?

#### The two most common 5-vote majorities



#### Most common sets of four?




3 more (7 total)

(7 total)

4 more (7 total)

#### Most Common Sets of Three



II times

#### 10 times

10 times

(These totals are within the 37 5-vote majority cases. There are 84 possible sets of three. Each would be expected 4.4 times.)

#### Other Common Sets of Three

#### 9 times

#### 8 times















(These totals are within the 37 5-vote majority cases. There are 84 possible sets of three. Each would be expected 4.4 times.)



What is the only group of three Justices who never voted together in a 5-vote majority?



#### But this group <u>did</u> join together in a 5-4 dissent.

Harris County Hospital Dist. v. Tomball Regional Hospital, No. 05-0986 (Tex. 2009)

Which two Justices were <u>most</u> likely to join the same 5-vote majority?




17 times

#### Next most likely pair?





15 times





Which two Justices were <u>least</u> likely to join the same 5-vote majority?



3 times


#### Next least likely pair?



4 times

### Looking for Patterns

### U.S. Supreme Court



#### SCOTUS Voting Affinity (in 79 5-4 decisions)








### Texas Supreme Court



#### Voting Affinity (in 37 5-4 decisions)

















#### Voting Affinity (all non-unanimous cases)













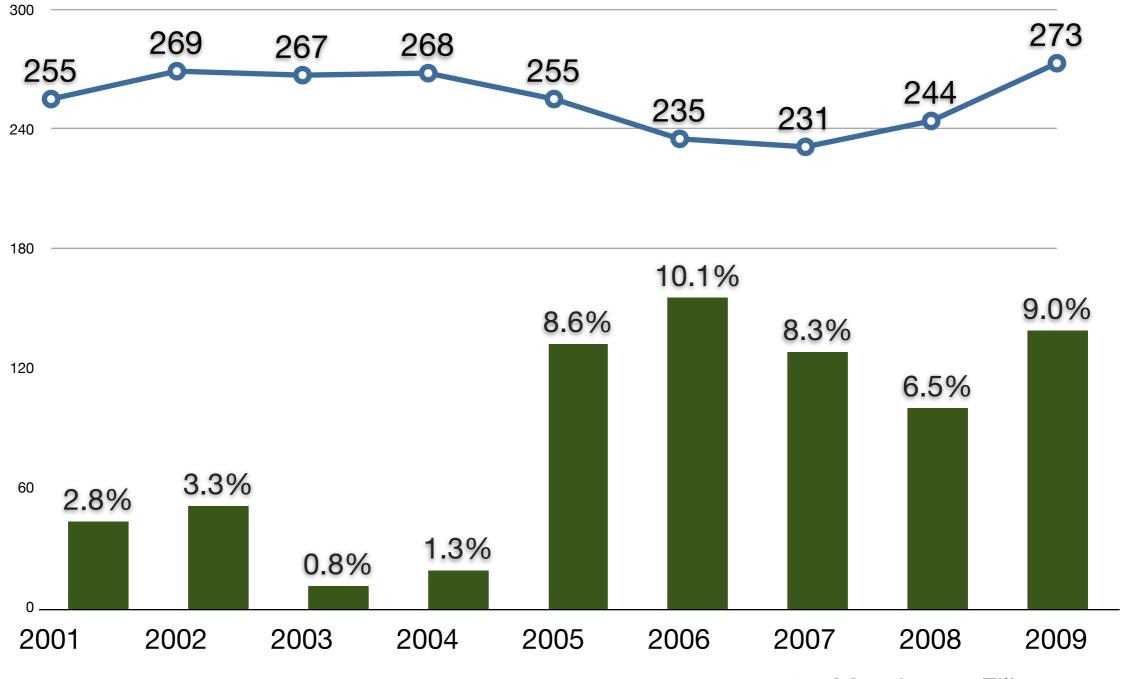






# Mandamus Practice

### Mandamus Grant Rates Are Way Up, Filings Are Not



Mandamus Filings

# The Per Curiam Docket

### Per Curiams and the Docket

